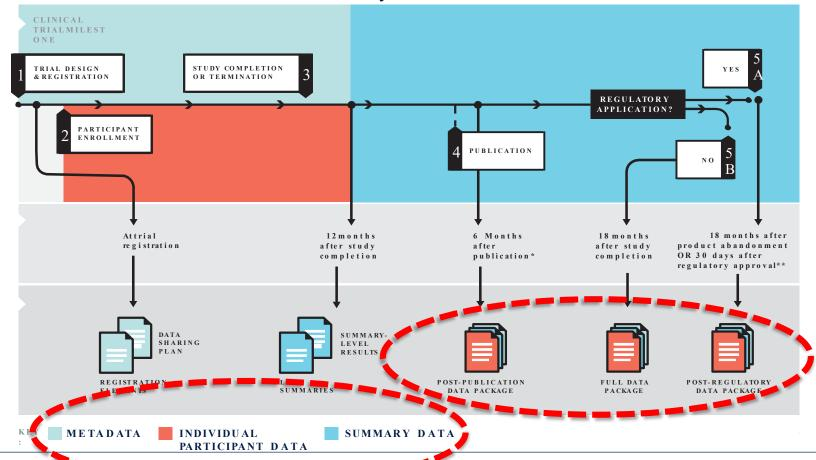


Toward leveraging publicly accessible clinical trials data- sharing, dissemination, and repurposing

Sanchita Bhattacharya
Bakar Institute of Computational Health Sciences
University of California, San Francisco
ASCPT, 03.16.2019



Clinical Trial Life Cycle: When to Share Data





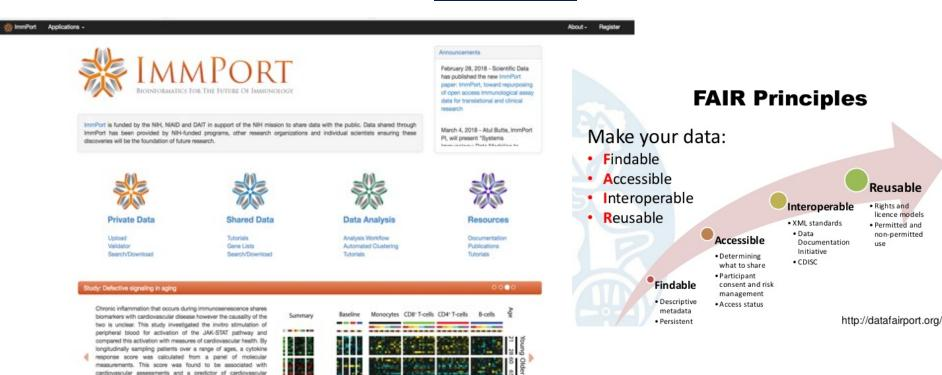
The Landscape of Clinical Trial Data Sharing Initiatives





ImmPort.org

ImmPort data portal was developed to collect and share research and clinical trials data from NIAID/DAIT funded researchers



PubMed ID: 27746093 Study: S0Y887

ImmPort redistributes data from major NIAID-funded programs and more

Data from 300+ trials and studies already released, involving:			Adjuvant Development Program			
	Human Immunology Project Consortium (HIPC)		Immunity in Neonates and InfantsAsthma and Allergic Diseases Cooperative Research CentersHLA and KIR Region Genomics			
	Accelerating Medicines Partnership (AMP) in Rheumatoid Arthritis and Lupus (AMP)		Immune-Mediated Diseases Cooperative Study Group for Autoimmune Disease Prevention			
	National Cancer Institute, Oncology Models Forum					
	March of Dimes: Preterm Birth Research		Immunobiology of Xenotransplantation			
	Immune Tolerance Network (ITN)		Centers for Medical Countermeasures against Radiation Consortium			
	Atopic Dermatitis Research Network (ADRN)		Inner City Asthma Consortium			
	Clinical Trials in Organ Transplantation (CTOT) and in Children (CTOT-C)		Systems Approach to Immunity and Inflammation			
	Population Genetics Analysis Program		Innate Immune Receptors and Adjuvant Discovery Program			
	Protective Immunity for Special Populations		Maintenance of Macaque Specific Pathogen-Free Breeding Colonies			
	HLA Region Genomics in Immune-mediated Diseases		Non-human Primate Transplantation Tolerance Cooperative			
	Modeling Immunity for Biodefense		Study Group			
	Reagent Development for Innate Immune Receptors		Consortium for Food Allergy Research			
	Teange in 2 create princing for minimum minimum recorptions		Development of Sample Sparing Assays for Monitoring Immune Responses (U24)			



Focus Areas and Data Types



The state of the s

Total Results

ELISA Results

Gene Expression Results

Studies

Subjects

Protocols

Experiments

ELISPOT Results
Flow Cytometry Results

HAI Results

HLA Typing Results

g Results

71294 337184

361

54258

1504

1535

1827675

247278

69709

933214

125302

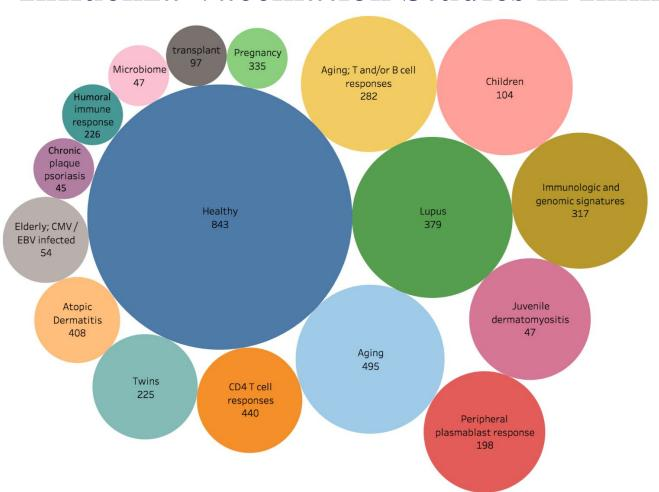
21102

Multiplex Results

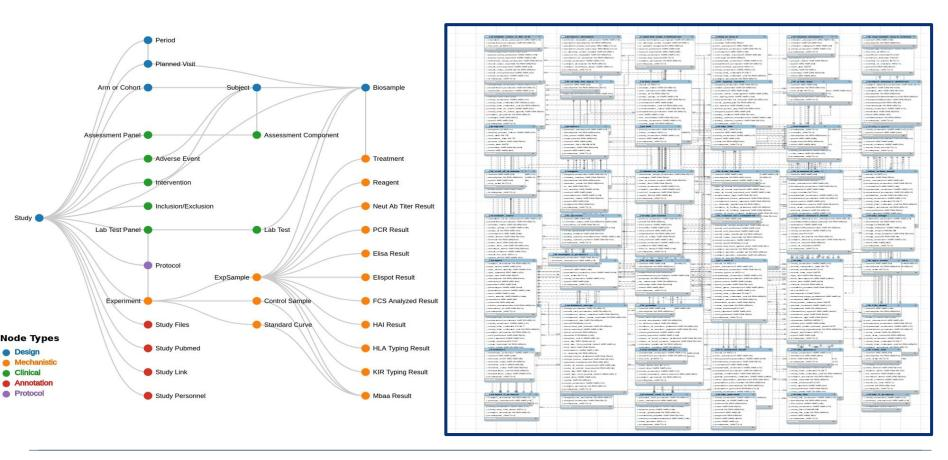
Neutralizing Antibody

109 registered clinical trials shared

Influenza Vaccination Studies in ImmPort

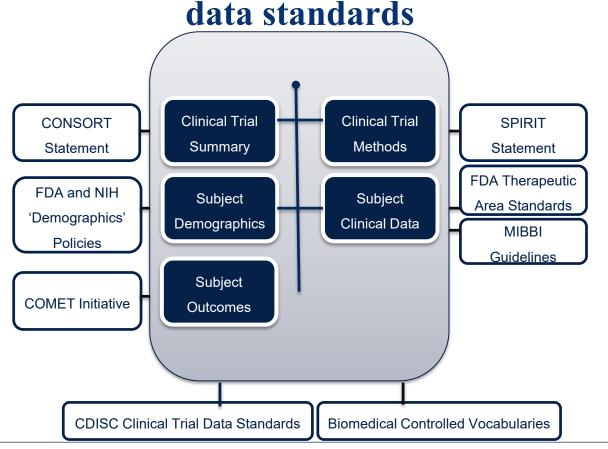


Data Model





Leveraging of existing minimum information guidelines and

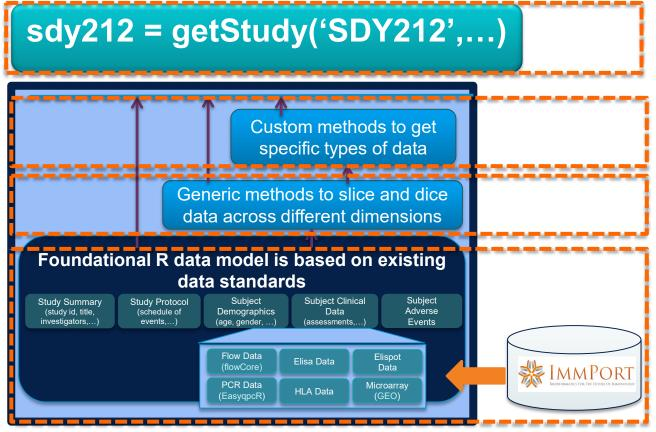




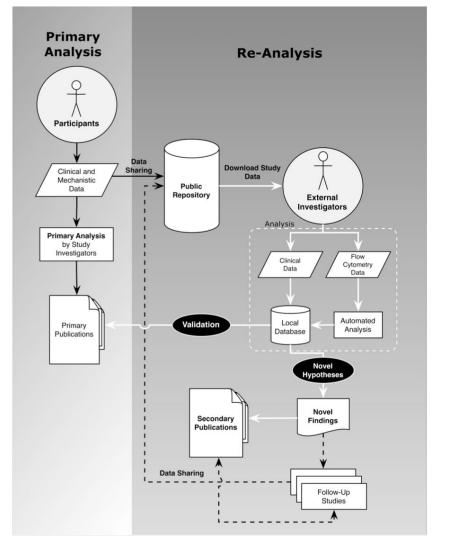
Data Accessibility



package







Reproducibility Re-Analyze Repurpose


RAVE Trial: Rituximab in ANCA-Associated Vasculitis

- 35% of patients treated with rituximab and 47% of patients treated with cyclophosphamide failed to achieve remission.
- In retrospect, do any measured factors predict response to therapies?

Proposed Personalized Treatment on the Basis of Granularity Index

What data is publicly available?

- ✓ Clinical Data from first 6 months
- ✓ Mechanistic Data
 - Flow Cytometry data
 - ANCA titers



(Open Arthritis Journal, Specks et al., 2011)

0.75

0.50

0.25

0.00

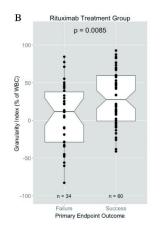
1.00


0.75

0.50

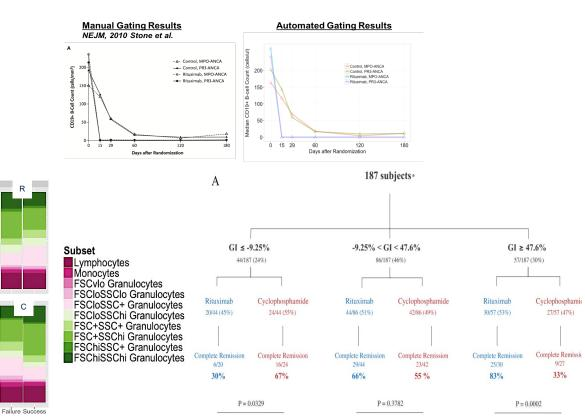
0.25

0.00

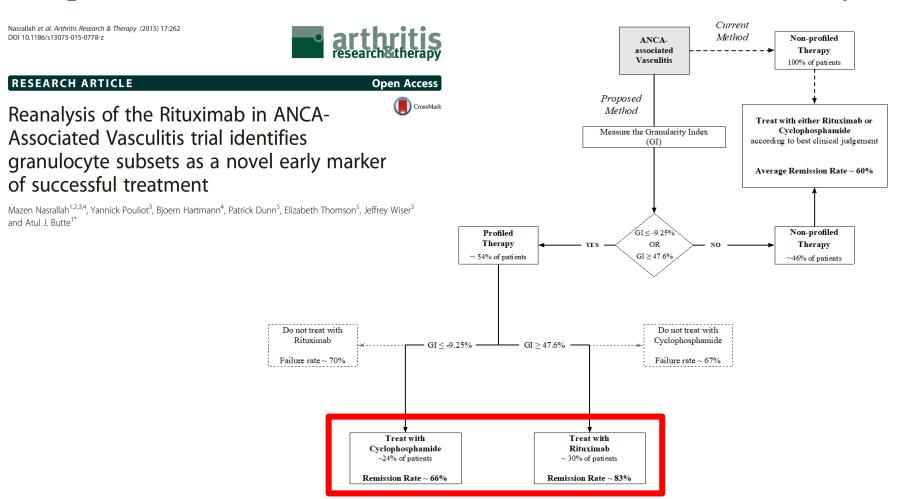




Validation against Published Data



Proposed Personalized Treatment on the Basis of Granularity Index



Cell Reports

Cell

Volume 25, Issue 2, 9 October 2018, Pages 513-522.e3

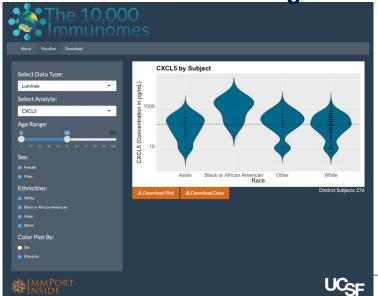
open access

Resource

The 10,000 Immunomes Project: Building a Resource for Human Immunology

Kelly A. Zalocusky ^{1, 2}, Matthew J. Kan ^{1, 2}, Zicheng Hu ^{1, 2}, Patrick Dunn ³, Elizabeth Thomson ³, Jeffrey Wiser ³, Sanchita Bhattacharya ^{1, 2, 4}, Atul J. Butte ^{1, 2, 4, 5} $\stackrel{\land}{\sim}$ ⊠

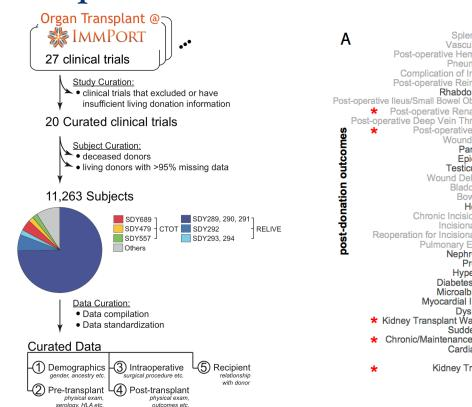
10kimmunomes.org

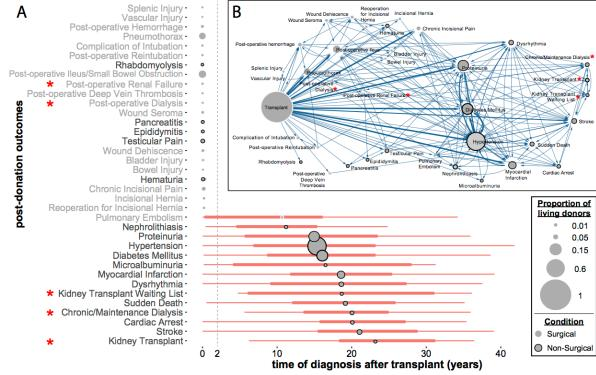


Manual curation of studies, arms, and planned visits to filter for normal human subjects

Total Samples Total Distinct Subjects MEASUREMENT SUBJECTS Secreted Proteins ELISA 4835 Flow Cytometry Multiplex ELISA 1286 Virus Titer 3609 Virus Neutralization Titer 2265 HAI Titer 1344 Clinical Lab Tests Comprehensive Metabolic Panel Comprehensive Metabolic Panel Comprehensive Metabolic Panel Flow Cytometry 1415 Flow Cytometry 1415 Flow Cytometry (PBMC) CyTOF (PBMC) Flow Cytometry (Whole Blood) 164 HLA Type 1093 Gene Expression Flow Cytometry 1415 Flow Cytometry (Whole Blood) 164 Gene Expression Flow Cytometry 1415 Flow Cytometry (Whole Blood) 164 Gene Expression Flow Cytometry 1415 Flow Cytometry (Whole Blood) 164 Gene Expression Flow Cytometry (Whole Blood) 164 Flow Cytometry (Whole Blood) 164 Gene Expression Flow Cytometry (Whole Blood) 164 Gyo Gene Expression Flow Cytometry	Data available in the 10,000 Immunomes Project	85 Studies 10,344 Subjects						
Secreted Proteins ELISA 4035 Multiplex ELISA 1286 Virus Titer Virus Neutralization Titer 1344 Clinical Lab Tests Comprehensive Metabolic Panel Fasting Lipid Profile 1422 Cytometry 1415 Flow Cytometry (PBMC) CyTOF and Flow Cytometry 1415 Flow Cytometry (Whole Blood) Flow Cytometry (Whole Blood) 164 HLA Type 1093 Gene Expression Array Whole Blood 311 Compression 4835 CyTOF and Flow Cytometry Auditimately free positive and Procession array Auditimately free positive and Conference and Procession array Assign Hulland and Conference and Conf			_					
Secreted Proteins ELISA Multiplex ELISA 1286 Virus Titer Virus Neutralization Titer 1344 Clinical Lab Tests Competensive Metabolic Panel Fasting Lipid Profile Ouestionnaire 1422 Cytometry Individual Standard Profile Cytometry Virus Cytometry Individual Standard Profile Others Forcelinis (7 Assay Types) Secreted Proteins (7 Assay Types) Surredards Surred Proteins Surredards Surredards Surredards Surredards Surredards Surredards Surredards Surredards Surre	MEASUREMENT	SUBJECTS						
Multiplex ELISA 1286 Multiplex ELISA 1286 Virus Titer Virus Neutralization Titer Virus Neutralization Titer 1344 Clinical Lab Tests Complete Blood Count Comprehensive Metabolic Panel Fasting Lipid Profile Oquestionnaire 1422 Cytometry Italia Italia Cytometry Italia I	Secreted Proteins	4835	CyTOF and	Secreted	Others			
Multiplex ELISA 1286 Complete Blood Count Comprehensive Metabolic Panel Ged Fasting Lipid Profile Ged Expression Array Gene Expression Arr	ELISA	4035						
Virus Titer Virus Neutralization Titer Virus Neutralization Titer Virus Neutralization Titer Virus Neutralization Titer 1344 Clinical Lab Tests Complete Blood Count Comprehensive Metabolic Panel Fasting Lipid Profile Questionnaire 1422 Cytometry Flow Cytometry (PBMC) CyTOF (PBMC) Flow Cytometry (Whole Blood) HLA Type 1093 Gene Expression Array Whole Blood Whole Blood Whole Blood New Standardized Data Dissemination Web Interface for Data Visualization and Meta-analysis Output Standardized Data Repurposing and Meta-analysis Data Repurposing and Meta-analysis	Multiplex ELISA	1286	negative populations with MetaCyl - Assign Standardized Cell Subset Names	to - Standardize Protein Names - Segregate Sample Types - Correct for Dilution Factor	- Standardize Names - Segregate Sample Types - Batch Correct	Quantile Normalize Log2 Normalize Assign Probes to Entrez IDs		
Clinical Lab Tests Complete Blood Count Comprehensive Metabolic Panel Fasting Lipid Profile Questionnaire 1422 Cytometry Flow Cytometry (PBMC) CyTOF (PBMC) Flow Cytometry (Whole Blood) HLA Type Gene Expression Array Gene Expression Array Gene Expression Array Model Blood Applications Standardized Data Data Dissemination Web Interface for Data Visualization and Dissemination Web Interface for Data Visualization and Meta-analysis Applications Standardized Data Standardized Data Data Repurposing and Meta-analysis Data Repurposing and Meta-analysis	Virus Titer	3609	 Validate against 			 Combine data based on Entrez II Batch Correct with ComBat 		
Clinical Lab Tests Complete Blood Count Comprehensive Metabolic Panel Fasting Lipid Profile Questionnaire 1422 Cytometry Flow Cytometry (PBMC) CyTOF (PBMC) Flow Cytometry (Whole Blood) HLA Type Gene Expression Array Web interface for Data Dissemination Web interface for Data Dissemination Data Dissem	Virus Neutralization Titer	2265		Standard	izad	- Assign HUGO Gene Names		
Complete Blood Count Comprehensive Metabolic Panel Fasting Lipid Profile Ouestionnaire 1422 Cytometry Flow Cytometry (PBMC) CyTOF (PBMC) Flow Cytometry (Whole Blood) HLA Type Gene Expression Array Web interface for Data Visualization and Download A State Dissemination Web interface for Data Visualization and Meta-analysis A State Dissemination Web interface for Data Visualization and Meta-analysis A State Dissemination Web interface for Data Visualization and Meta-analysis A State Dissemination Web interface for Data Visualization and Meta-analysis A State Dissemination Web interface for Data Visualization and Meta-analysis A State Dissemination Web interface for Data Visualization and Meta-analysis A State Dissemination Web interface for Data Visualization and Meta-analysis A State Dissemination Web interface for Data Visualization and Meta-analysis A State Dissemination Web interface for Data Visualization and Meta-analysis A State Dissemination Web interface for Data Visualization and Meta-analysis A State Dissemination Web interface for Data Visualization and Meta-analysis A State Dissemination Web interface for Data Visualization and Meta-analysis A State Dissemination Web interface for Data Visualization and Meta-analysis A State Dissemination Web interface for Data Visualization and Meta-analysis A State Dissemination Web interface for Data Visualization and Meta-analysis A State Dissemination Web interface for Data Visualization and Meta-analysis A State Dissemination Web interface for Data Visualization and Meta-analysis A State Dissemination Web interface for Data Visualization and Meta-analysis A State Dissemination Web interface for Data Visualization and Meta-analysis A State Dissemination Web interface for Data Visualization and Meta-analysis A State Dissemination Web interface for Data Visualization and Meta-analysis A State Dissemination Web interface for Data Visualization and Meta-analysis A State Dissemination Web interface for Data Visualiza	HAI Titer	1344			Zecu Zecu			
Comprehensive Metabolic Panel 664 Fasting Lipid Profile 664 Questionnaire 1422 Cytometry 1415 Flow Cytometry (PBMC) 907 CyTOF (PBMC) 583 Flow Cytometry (Whole Blood) 164 HLA Type 1093 Gene Expression Array 476 Whole Blood 311 PBMC 1565	Clinical Lab Tests	2639						
Pasting Lipid Profile Questionnaire 1422 Cytometry Flow Cytometry (PBMC) CyTOF (PBMC) Flow Cytometry (Whole Blood) HLA Type Gene Expression Array Web interface for Data Visualization and Dewricad A 1500 1	Complete Blood Count	1684						
Questionnaire 1422 Cytometry 1415 Flow Cytometry (PBMC) 907 CyTOF (PBMC) 583 Flow Cytometry (Whole Blood) 164 HLA Type 1093 Gene Expression Array 476 Web interface for Dual Assailcation and Meta-analysis	Comprehensive Metabolic Panel	664						
Questionnaire 1422 Cytometry 1415 Flow Cytometry (PBMC) 907 CyTOF (PBMC) 583 Flow Cytometry (Whole Blood) 164 HLA Type 1093 Gene Expression Array 476 Whole Blood 311 DBMC 165	Fasting Lipid Profile	664	Web Interface for	Entracores on (1)				
Flow Cytometry (PBMC) 907 CyTOF (PBMC) 583 Flow Cytometry (Whole Blood) 164 HLA Type 1093 Gene Expression Array 476 Whole Blood 311 PBMC	Questionnaire	1422		- Althou				
CyTOF (PBMC) 583 Flow Cytometry (Whole Blood) 164 HLA Type 1093 Gene Expression Array 476 Whole Blood 311 PBMC	Cytometry	1415						
CyTOF (PBMC) 583 Flow Cytometry (Whole Blood) 164 HLA Type 1093 Gene Expression Array 476 Whole Blood 311 PBMC	Flow Cytometry (PBMC)	907	Α	В	С			
### HLA Type 1093 Gene Expression Array 476 Whole Blood 311 165 165 166 167 1	CyTOF (PBMC)	583	1500 ¬			100		
Whole Blood 311 DBMC 20 40 60 80 MRITE AND REPORT OF THE PARTY OF T	Flow Cytometry (Whole Blood)	164	to 1000 -	51% Fema	4 1			
Whole Blood 311 DBMC 20 40 60 80 MRITE AND REPORT OF THE PARTY OF T	HLA Type	1093	gind Sub-	49% M	ale River Sub			
Whole Blood 311 0 20 40 60 80 1111 0 1155 0	Gene Expression Array	476	Dist.		10 Dist	100 -		
PRIC 165 0 20 40 60 80 WITH 650 01		311				0 3 8 2 3 2		
						white Asian Black Other		

imm Transplant: Visualizing Open-Access Living Donor Transplant Data



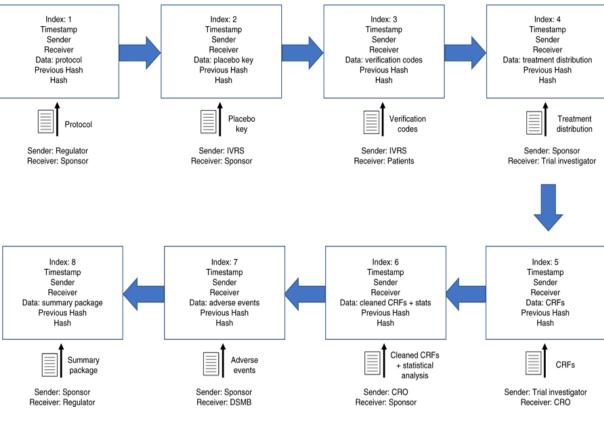




Article | OPEN | Published: 22 February 2019

Prototype of running clinical trials in an untrustworthy environment using blockchain

Daniel R. Wong, Sanchita Bhattacharya & Atul J. Butte Patients Verification codes Verification codes Interactive voice Trial investigator response system Placebo Treatment distribution distribution key Supplemental data Clinical research Outside data Trial sponsor organization collection agencies Cleaned CRF data and statistical analyses Summary + all Data safety monitoring Regulatory agency board





Take Home Messages

- Holistic approach to analyzing clinical trials data
- Open-access clinical trials are a valuable resource to evaluate new hypotheses, gain novel insights, and inform a better trial design
- Minimum information requirements will be the data format standard for interoperability.
- 10Kimmunomes- reference dataset generated by integrating individual level data from publicly available immunology studies

Embrace open-access clinical trials!

Acknowledgements

Data Providers Mazen Nassrallah Ravi Shankar

Atul Butte

Mark Davis

Garry Nolan

Northrop Grumman Health UCSF Zicheng Hu Kelly Zalocusky Jieming Chen **Daniel Wong**

John Campbell **Morgan Crafts Funding Support** National Institute of Allergy and Infectious Diseases (NIAID)

National Institutes of Health (NIH)

Health and Human Services (HHS) Contract #: HHSN316201200036W

Solutions

Elizabeth Thomson

Patrick Dunn

Henry Schaefer



Thanks!

Sanchita.Bhattacharya@ucsf.edu



